

Birds-of-a-Feather Community Health Analytics Open Source Software


Matt Germonprez and Georg Link

http://chaoss.community





BoF Session: To Do



(FIRST)

Introductions and Interests

(SECOND)

Brief overview of CHAOSS

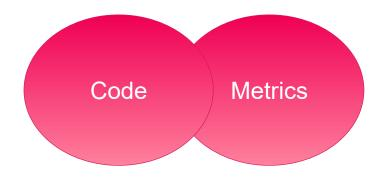
(THIRD)

- Work together on the Growth-Maturity-Decline metric
 - What the activity metrics you would like to see?
 - What could the collection of these activity metrics signal to you?
 - How might you ascribe these signals to organizational or communal value?
- Report Back




CHAOSS Overview

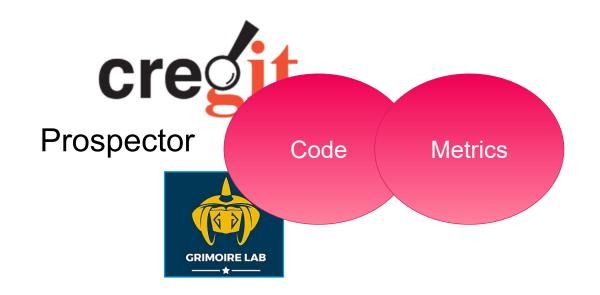






CHAOSS Overview

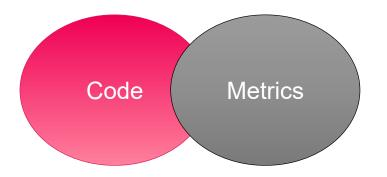







CHAOSS Overview

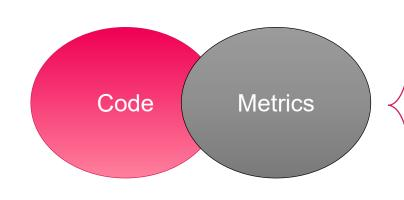






The Metrics Committee

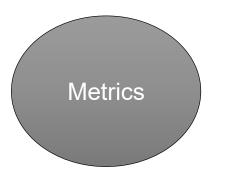




- 1. Risk
- 2. Diversity
- 3. Growth-Maturity-Decline
- 4. Ecosystem

Activity Metrics? → Signal? → Action?







Growth-Maturity-Decline

Activity Metrics? → Signal? → Actions?

(yes, these may be very context specific – explain the context)



Decline

Partner Up

- What the activity metrics you would like to see?
- Why these activity metrics?
 - What could the collection of these activity metrics signal to you?
 - How could you ascribe these signals to organizational or communal value?

Report Back



What We Will Do

- Share the conversations on the Metrics listsery
- Refine necessary metrics on the CHAOSS Metrics wiki page
- Design, develop, and share proof-of-concept implementations

http://chaoss.community




Food for Thought

- How could metrics encourage negative behavior?
- How could metrics be used to define contributor rewards?
- How can diversity be defined?
- What are best ways to measure project impact within a software ecosystem?
- How can we consider risk as a key measure of community health?





Continued Session From Yesterday



- 12 Sep 2017 at 2 4pm
 - Spill over from today's conversion
 - Continue working on Growth-Maturity-Decline metric
 - Start exploring Food for Thought questions
- We are also open for ideas on what to talk about

Diamond ballroom Salon 2 (~30 people)




Breakout

- Go to a table based on the four initial composite metrics:
 - Risk (? Naming ?)
 - Growth maturity decline (maybe just decline)
 - Diversity
 - Ecosystem Impact

Deliverables

- Shared case description describing context for the metric
- What were the activity metrics (2-3) and why were they chosen?
- What do you think these metrics can signal?
- What actions can be associated with these signals?
- What are the potential positive or negative outcomes from this case?





Report!



What do you want from CHAOSS?

 What the artifacts that you would like to see from the Metrics committee?

 What are the best ways to participate in the development of these artifacts?

What are we totally missing?

How to involve people who are not here?





Picture!

